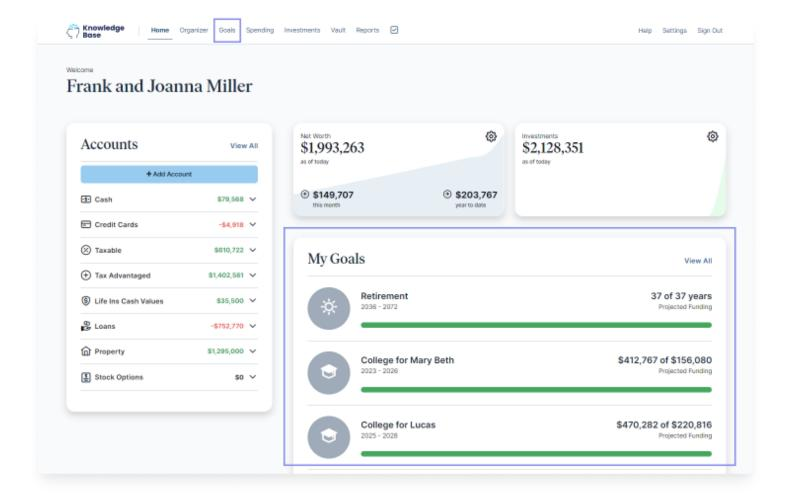
This User Guide details the Goals feature on your Client Site.

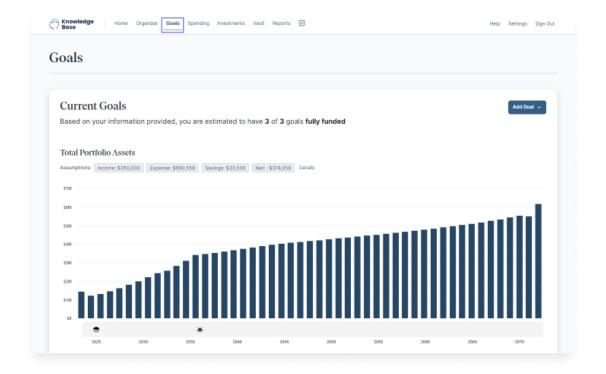
The goal-tracking tool allows you to analyze and monitor the progress of their financial goals in real-time. Add, personalize, and track financial goals and watch how the funding will grow over time!

1. The Home page of your site displays a Goals tile with a recap of the goals you and your advisor entered. To see all your Goals and their details, click the **Goals** tab or anywhere in the **My Goals tile**.

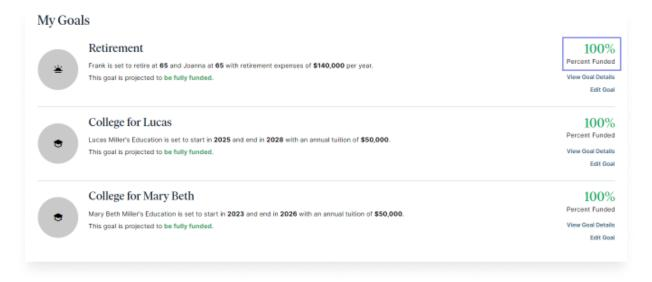


3/2024 | Goals Overview Page 1 of 5

2. The Goals page opens with a chart and list of your goals. The graph displays your Total Portfolio Assets as you age. The chart shown may differ depending on your Advisor's settings.

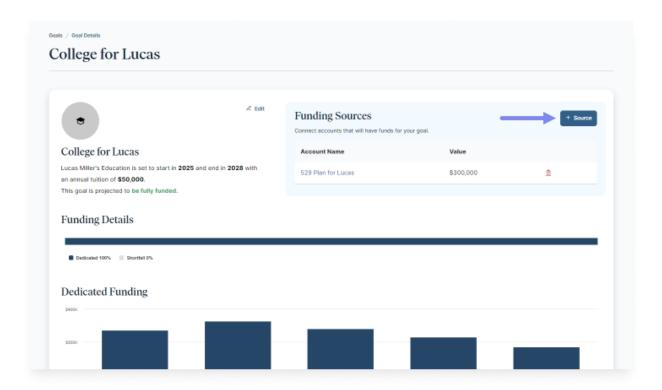


Each Goal is displayed with details and a percentage showing the likelihood of success. Click View Goal
Details to see more information on a specific goal.

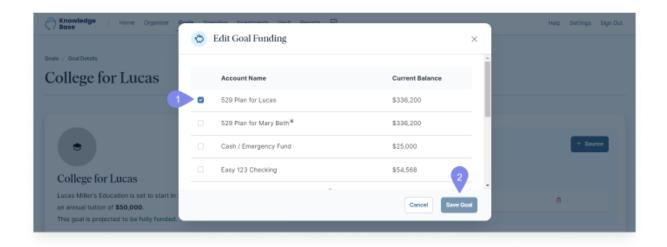


3/2024 | Goals Overview Page **2** of **5**

4. Within each goal you can see Funding Details and Sources. To view or edit the funding source of your goal, click the **+ Source** button on the right side of the screen.

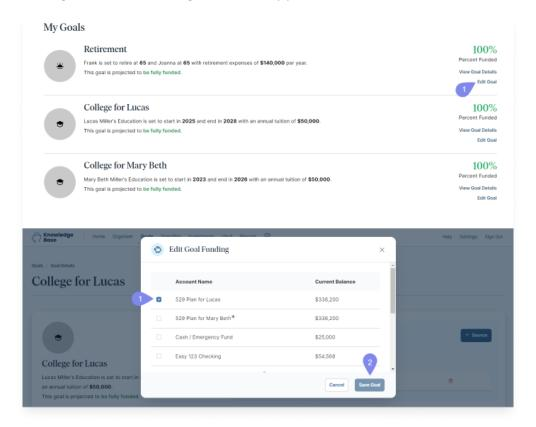


5. Use the check boxes on the left to select what accounts you want to fund your goal with. Then click **Save Goal**.

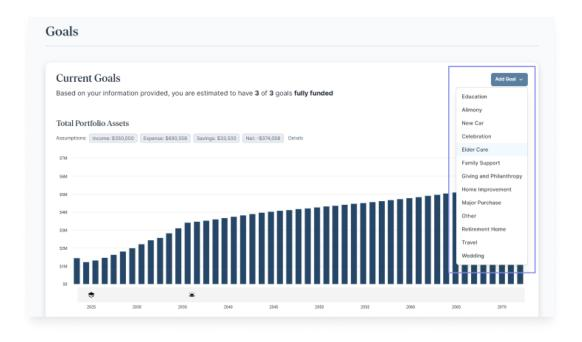


3/2024 | Goals Overview Page **3** of **5**

6. Click Edit Goal to change the current funding sources at any point. Remember to then Save Goal.

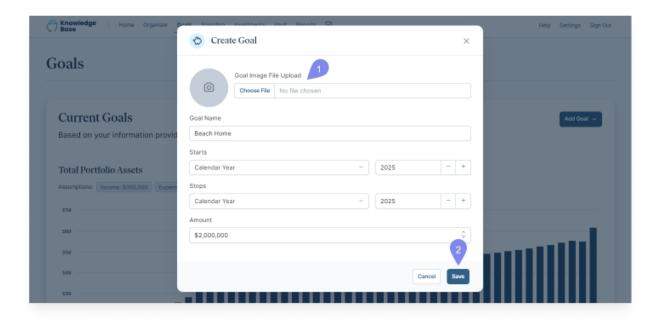


7. To create a new Goal, click **Add Goal**, choose a template from the list, or select **Other**.

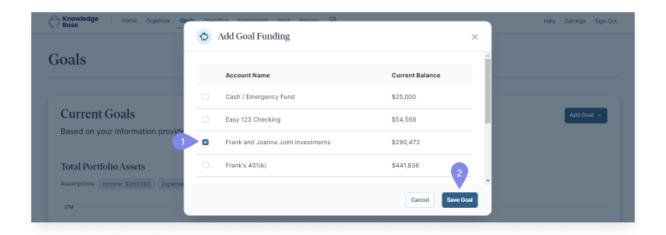


3/2024 | Goals Overview Page 4 of 5

8. Name your Goal and input the Goal details here. Note that the Goal Amount should always be annual. This will create an expense for the Amount in cash flow for every year the goal occurs, including the start and stop years. Click **Save**.



9. The Add Goal Funding window will pop up after you click Save when creating your Goal. Check the boxes on the Accounts you want to fund your Goal with. Then click **Save Goal**.



3/2024 | Goals Overview Page **5** of **5**